

At the heart of the 'mage

DIGITAL SLR CAMERA



The True Nature of Photography

The goal was straightforward; take a truly versatile professional tool to new levels of response, handling efficiency and fine control over the results. The strategy was clear; apply the feedback gained by working hand in hand with professional photographers in the field to refine the already stellar operation and performance of Nikon's flagship digital SLR camera. At the heart of the system is a proven 12.4 million-pixel image sensor, advanced image processing engine, and optimized systems that blend high levels of resolution with superb image quality, pure color rendition, and class-leading speed. The 11-area AF system is tuned to deliver even finer precision and higher performance. An improved view in High-speed Crop mode makes composition easier. The host of enhancements also includes significantly increased battery life per charge, an improved menu interface, and a new color calibrated 2.5-inch LCD with ultra-wide viewing angle. The Nikon D2xs hits the mark – freeing photographers to explore the true nature of photography.







Image quality mode: RAW (NEF) • Lens: AF-S VR Zoom-Nikkor 24-120mm f/3.5-5.6G IF-ED • Exposure mode: [A] 1/40 second, f/13
• White balance: Cloudy • Sensitivity: ISO-equiv. 100



Vic Huber

"Every decision I make as a photographer impacts the outcome of an image. The D2xs handles intuitively and makes excellent technical decisions for me so I can focus on the dynamics of the image."

Passive quality —

Uncompromising craftsmanship and optimum in-field efficiency

Understanding the importance of intuitive handling and tough reliability in the field, Nikon designed every button, control and function for maximum ease of access, intuitive operation, handling efficiency and reliability. Meet the professional digital SLR solution truly equipped to extend creative freedom and business productivity; the Nikon D2xs.



Smooth control and usability

Ergonomic design and button layout

The size, layout and operation of each customizable button, control and function is designed for intuitive operation and feedback, minimizing the need to remove the eye from the viewfinder while shooting. This combines with instant, predictable response to free the photographer to concentrate on composition. Operation remains consistently comfortable for either horizontal or vertical orientation. The convenient Function button on the front of the body can be programmed for simpler switching such as in and out of High-speed Crop mode when using continuous shooting.

The eye-level viewfinder features frame coverage of virtually 100% and a 19.9mm eyepoint. Information bars along the bottom and right edges display the current white balance mode, image quality and size settings, ISO setting and more. Updated for the D2xs, the viewfinder also features an improved view within the High-speed Crop mode frame for faster and easier composition.



Valuable feedback from information displays

The D2xs's new 2.5-inch high-resolution LCD with up to 27x magnification permits effective evaluation of sharpness, expression and exposure, and quick confirmation of exposure using the Histogram or RGB Histogram displays. The color-coded menu displays and large type have been refined for easier recognition and access. The top and rear control panels are also designed to convey essential status and settings information at a glance.

Menus that maximize practicality and versatility

Custom Settings menus are grouped according to basic features for fast and easy access. Up to 4 complete selections of Custom Settings can be stored in the camera's memory bank, allowing instant switching to the optimized selection for the given assignment.

In addition to displaying the last 8 settings made using the Shooting menus and Custom Settings menus, further evolution of the Recent Settings list adds the ability to delete the current settings, or lock them to prevent accidental changes. A new menu option also allows camera settings to be saved to or loaded from a memory card, making it convenient to share settings between D2xs cameras that will be used in similar conditions.

A new feature available from the Shooting menu is the ability to download up to 3 custom tone curves for a wider range of gamma choice to accommodate the diverse demands of different assignments.

Performance you can trust

Magnesium alloy body with enhanced sealing system

Housed in a lightweight yet highly durable magnesium alloy body, the D2xs is built to perform reliably under the tough working conditions of professional photographic assignments. Nikon's enhanced sealing system protects every possible seam and exposed part, making the body resistant to dust and drops of water.

A new locking mechanism holds the USB cable's connector securely and prevents it from being accidentally pulled out of the USB port.





Lithium-ion battery system with even greater power

The new EN-EL4a rechargeable lithium-ion battery retains the same form, but features significantly increased capacity that delivers enough power for up to 3,800 shots per charge. It can be recharged at any time or any level, features extended service life, and performs well at low temperatures. The system's real-time status display gives accurate feedback on the percentage of remaining battery charge, the number of shots taken since the last charge, the overall status of service life, as well as notification when calibration is recommended. The D2xs can also be powered by EN-EL4 batteries, and EN-EL4a batteries are compatible with earlier Nikon D2 series cameras.

Proven shutter unit for reliability and speed

Mechanical systems throughout the camera are enhanced to fully support the speed, precision and durability required by professionals. The double-bladed shutter unit, refined from the field-proven systems on high-end Nikon SLRs, is tested to well over 150,000 cycles. It employs a mirror balance mechanism that completes its motion cycle and reaches a full stop with virtually no mirror bounce, achieving maximum stability and speed as well as smoother AF detection.



Custom Settings menus

EV step



Active quality —

Instant response, pinpoint precision and optimum exposure

Capturing the moment with exceptional image quality demands instant response, high-speed operation, precise focus and accurate exposure. Ground-up development aimed at satisfying these professional needs continues to evolve in the further refined 11-area AF system, advanced exposure metering and optimized subsystems of the Nikon D2xs.

Vic Huber

"The combination of race cars, helicopters, radio communications and weather conditions makes an assignment like this most difficult. Despite such complexity, the advanced technology of the D2xs gives me the confidence to focus on composition while it handles the rest - instantly, reliably and precisely.











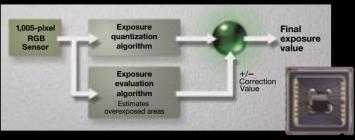


Accurate exposure metering

3D-Color Matrix Metering II

To achieve optimum exposure for each shot, Nikon's acclaimed 1,005-pixel RGB Exposure/Color Matrix Metering Sensor and advanced algorithms determine the brightness and size of highlight areas, while at the same time evaluating all brightness, color, contrast, selected focus area and subject-to-camera distance information. The results are then referenced against a comprehensive onboard database of scenes acquired from actual photographs before high-speed processing calculates the final value to deliver consistent and dependable

Refinements to the D2xs add the availability of 3D-Color Matrix Metering II in High-speed Crop mode, while also optimizing the areas calculated for using Center-weighted metering, Spot metering and i-TTL Flash Control.



High-speed continuous shooting

The D2xs offers versatility in its selection of continuous shooting speed modes. Capture 12.4 megapixel files at 5 frames per second for 17 consecutive RAW (NEF) or 22 JPEG shots. Or, use the exclusive High-speed Crop mode to shoot at 8 frames per second for 29 consecutive RAW (NEF) or 38 JPEG shots. Highspeed Crop mode uses data from the central area of the sensor that results in a picture angle comparable to that of a 35mm lens with double the focal length. This provides a useful option when shooting sports, animals or other fast-moving objects from a distance.

Instant response

The $D2x_{S}$ is designed with instant start-up and optimized systems that maximize

all-round performance for immediate response. As a result, the D2xs is ready to

This performance combines with the industry's shortest shutter release time

lag of a mere 37 milliseconds to realize high-resolution photography without

Shutter speeds from 30 seconds to 1/8,000 second can be selected in 1/3, 1/2

or 1 EV steps, with Bulb exposure also available. Flash synchronization is possible using speeds up to 1/250 second, or up to 1/8,000 second when using AUTO FP High-Speed Sync with an SB-800, SB-600 or

Instant response & ultra-short shutter lag

shoot whenever a decisive moment may arise.

compromise.

Fast shutter speeds

SB-R200 Speedlight.

Modes and controls for optimizing exposure

Modes include [P] Programmed Auto with Flexible Program, [S] Shutter-priority Auto, [A] Aperture-priority Auto, and [M] Manual. Manual exposure compensation is available from -5 to +5 EV in 1/3, 1/2 or 1 EV steps.

Manual and Automatic ISO sensitivity control

Sensitivity can be manually set between ISO-equivalent 100 and 800 in increments of 1/3 EV, or boosted using the HI-0.3, HI-0.5, HI-0.7, HI-1 or HI-2 settings when high sensitivity is a priority. The 3 settings between 800 and HI-1 are newly added to give the D2xs finer control over sensitivity.

Automatic sensitivity adjustment helps achieve optimum exposure while freeing the photographer to concentrate on composition. Offering greater control over the range within which AUTO ISO operates, the D2xs provides settings to specify the maximum value to which the function can increase sensitivity and the minimum shutter speed at which AUTO ISO will operate.

High-speed focusing

11-area AF system with 9 cross-type AF sensors

11-area AF system employs Nikon's advanced Multi-CAM 2000 AF Sensor for controlling the timing of the focus tracking lock-on make it easier to adjust for Module. Of these 11 widely spread AF sensors, 9 are cross-type sensors shooting different types of scenes and action. positioned in the logical rule-of-thirds array. All 9 cross-type sensors remain active when using High-speed Crop mode.

The following selection of operating modes is designed to ensure maximum closest to the camera. flexibility and optimum performance in different shooting situations.

- 11 AF spot sensors. Single-area AF has been tuned for the D2xs to reduce AF hunting for low-contrast subjects.
- Dynamic AF with Focus Tracking and Lock-on™ follows the subject if it moves from its original position once a priority focus area is selected, and ensures accurate focusing by shifting instantly and automatically to the focus area into which the subject has moved. Subject

Updated to perform even faster and with greater precision in the D2xs, the acquisition and tracking capability are improved for the D2xs, while new options

- Closest Subject Priority Dynamic AF automatically identifies one or more focus areas as needed, to capture the subject the AF system determines to be
- Group Dynamic AF combines groups of AF sensor activity into logical • Single-area AF allows the photographer to lock the focus using any one of the patterns. Both Dynamic AF and Closest Subject options are available and are useful when shooting moving subjects that remain in a specific area of a framed scene in which a lot of peripheral action might also be taking place.












Digital quality —

Innovation to produce the best results and limitless creative possibilities

Sharp resolution and pure color fidelity rendered with finer gradations and smoother transitions demonstrate the professional performance under the hood. This unsurpassed image quality skillfully combines with complete control, flexibility and customization, freeing photographers to create productively; only in the Nikon D2xs.

Image quality mode: RAW (NEF) • Lens: AF-S VR Zoom-Nikkor 70-200mm f/2.8G IF-ED • Exposure mode: [M] 1/125 second, f/7.1



Nicolaas de Bruin & Melita

"Fine gradations, consistently smooth transitions and unfailing color fidelity is essential to my work. The D2xs makes it possible to accurately portray what I envisioned."



Capturing the expression

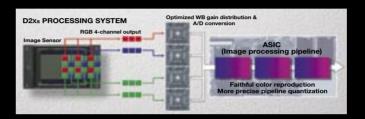
12.4 megapixel DX format image sensor

The DX Format CMOS sensor captures 12.4 million effective pixels per image, producing 4,288 x 2,848-pixel images with the high resolution and sharp detail needed for commercial assignments. High-speed 4-channel independent data output contributes to impressive levels of image quality and system speed.



High-performance, high-resolution image processing engine

Nikon's most powerful image processing engine to date combines color independent analog pre-conditioning with improved digital image processing algorithms. This innovative system delivers images with a natural and appealing look that benefits from faithful color reproduction and realistic transitions between areas of different color and tone.



Flexible and accurate white balance control

Advanced Auto White Balance (AWB) and Auto Tone Control (ATC) systems effectively handle complicated lighting conditions, achieving optimum white balance along with refined color and tone reproduction. Manual white balance mode selections include Color Temperature mode for directly setting Kelvin color temperature from 31 values between 2,500K and 10,000K. Preset mode provides quick selection from 5 white balance settings that may be saved to match the lighting conditions in known venues.

Expanded color rendering options

Nikon's advanced color reproduction system combines 3 available color modes and corresponding color profile choices to offer a range of color treatments to match specific assignments and workflow environments. The D2xs adds a new Black & White (sRGB) color mode choice to further expand the in-camera creative

New high-quality 2.5-inch LCD

The D2xs is fitted with a new 2.5-inch high-resolution LCD, which boasts an ultra-wide 170-degree horizontal and vertical viewing angle. Each LCD is calibrated at the factory to ensure consistent color fidelity.



Advanced noise reduction options

Real-time noise reduction that can be applied during image processing may be augmented by long exposure and high ISO noise reduction options, available via menu settings.

Extended creative abilities

Creative in-camera effects

Image Overlay merges a pair of selected RAW files to create a new composite image within the camera as a RAW. JPEG or TIFF file. Multiple Exposure creates a single image from up to 10 exposures, and can be used with the camera's built-in interval timer.

In-camera image trimming New




RAW, TIFF and JPEG images taken using the D2xs can be trimmed within the camera to produce images of reduced display sizes ranging from 640 x 480 to 2.560 x 1.920 pixels. The smaller files that result can help improve workflow efficiency by eliminating the time required to download and perform software editing within a computer.

Wireless Transmitter WT-2/2A* (optional)

The Wireless Transmitter WT-2/2A supports IEEE 802.11g for maximizing transfer speeds while maintaining backward compatibility with IEEE 802.11b. It may be

configured for a wide variety of network and security protocols, and also enables wireless control of the camera from a computer via the Camera Control Pro software option.

Versatile operation means that it is possible to automatically transfer each image as it is shot, or manually select images for transfer. The transfer proceeds invisibly as normal camera operation continues and it is automatically retried if disrupted. Files may be automatically erased from the CompactFlash memory card once successfully transferred. The D2xs is fully compatible with the WT-1/1A.



*The WT-2/1 is sold in countries where governments approve the use of 13 frequency channels. The WT-2A/1A version is sold in countries where governments limit use to 11 frequency channels



Memory Card Capacity and Image Quality/Size

The following table shows the approximate number of pictures that can be stored on a 1 GB card at different image quality and size settings.

		Hi-s	peed Crop	o: Off	Hi-s	speed Crop	o: On
Image quality	Image size	File size ¹	No. of images ¹	Buffer capacity ²	File size ¹	No. of images ¹	Buffer capacity ²
RAW (NEF) + JPEG	L ⁶	25.1 MB	36	16	14.2 MB	64	28
Fine 3, 4, 5	M ⁶	22.6 MB	41	16	12.8 MB	72	28
	S ⁶	20.7 MB	45	16	11.8 MB	79	28
RAW (NEF) + JPEG	L ⁶	22.2 MB	41	16	12.6 MB	73	28
Normal 3, 4, 5	M ⁶	20.9 MB	44	16	11.9 MB	78	28
	S ⁶	20.0 MB	47	16	11.4 MB	82	28
RAW (NEF) + JPEG	L ⁶	20.7 MB	45	16	11.8 MB	79	28
Basic 3, 4, 5	M ⁶	20.1 MB	47	16	11.4 MB	82	28
	S ⁶	19.6 MB	48	16	11.2 MB	84	28
RAW (NEF) 4	_	19.2 MB	49	17	10.9 MB	86	29

- 1 All figures are approximate. Size of JPEG files varies with scene recorded.
- 2 Maximum number of frames that can be stored in memory buffer. Drops when Long Exp. NR is on. when ISO sensitivity is set to HI-0.3 or higher, or when High ISO NR is on and Custom Setting b1 $\,$ (ISO auto) is on or ISO sensitivity is ISO 400 or higher.
- 3 Total for RAW (NEF) and JPEG images.
- 4 Figures assume RAW compression is set to RAW (NEF). Selecting Comp. RAW (NEF) decreases file size of RAW (NEF) images by approximately 40 to 50 percent; although number of exposures remaining does not change, number of images that can be recorded increases. Buffer capacity drops by one.
- 5 Figures assume JPEG compression is set to Fixed size. Selecting Optimal quality increases file size of JPEG images by up to 80 percent; number of images and buffer capacity drops accordingly
- 6 Applies to JPEG images only. File size of RAW (NEF) images cannot be changed.



Image quality mode: RAW (NEF)
• Lens: AF-S Zoom-Nikkor 28-70mm f/2.8D IF-ED
• Exposure mode: [M] 1.30 seconds, f/8 White balance: Incandescent • Sensitivity: ISO-equiv. 100



Image refined with Capture NX

Workflow quality —

Software versatility and elegance help realize your envisioned results

Professional workflow demands efficiency and consistency under differing conditions, and must yield the finest quality while providing the flexibility to edit freely as the assignment demands. Nikon's latest software offerings combine all this and more to help achieve maximum quality with minimal effort while working with high-resolution images from the D2xs.




Dallas Carroll

"There is just so much more that I can do with Nikon software. It really unlocks the potential within each image and allows me to make creative decisions quickly and with ease. With the D2xs and Nikon software, creativity just flows



The NEF advantage

NEF (Nikon Electronic Format) satisfies everchanging photographic needs with extended range and versatility. Each NEF file contains not only the RAW image data captured by the image sensor, but also a thumbnail image and an all-important "Instruction Set" of the recorded original settings from the time the image was captured. The RAW data is never altered, regardless how many times the file is opened and new renditions saved.



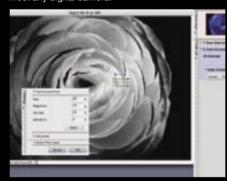
Capture NX (Optional) New

The highly versatile, elegantly simple photo editing solution

Featuring a new interface that provides easier access to powerful and visually intuitive of marginal lumination. New Distortion Control can enhancement tools, Nikon's Capture NX software reduce pincushion and barrel distortion effects. Color helps photographers to tap the full potential of NEF images. This new software also adds support color fringing caused by chromatic differences in lens for JPEG and TIFF processing to satisfy a broader magnification, and automatically reduce it by aligning range of photofinishing needs and applications.

U Point[™] technology

U Point™ is patented technology exclusive to Capture NX that allows easy selection of image areas according to points of interest. Its interface turns the application of effects and enhancements into an intuitive photographic process not found in the complicated computer graphic procedures of typical photo editing software. U Point™ combines with the extensive Nikon Capture toolbox for NEF powerful photo image processing and editing tools high-speed results. can also be applied to JPEG and TIFF files from most any digital camera.



RAW adjustments

Photographers can freely manipulate white • Selective tools balance, color balance, tone curves and noise reduction for NEF files after shooting. The results can be saved and multiple renditions created, all the Brush, Lasso, Marquee, Gradient and Fill/ with the assurance that the original image data is Remove tools. permanently retained.

· Lens correction tools

3 original tools help expand imaging possibilities for a wider variety of lenses by compensating for lens effects. Vignette Control can reduce the effect Aberration Control uses digital processing to detect colors at the edges of the image.



D-Lighting

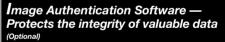
D-Lighting allows photographers to manipulate shadows and highlights while maintaining mid-tones to produce optimized results from images with areas of under- or overexposure. Choose from D-Lighting to offer an unsurpassed set of features. And, its HQ when quality is the priority, or D-Lighting HS for





Camera Control Pro — Remote control over the D2Xs (Optional)

Operate and control most settings for the D2xs remotely from a computer, with the option to also download images to the computer's hard disk drive while shooting.



When the authenticity of an image needs to be proven, Nikon's exclusive Image Authentication function may be used to indicate not only whether the actual image has been tampered with, but also if any changes have been made to date and GPS information.

PictureProject — Fast, easy and powerful (Supplied)

The supplied PictureProject software provides fast and easy access to powerful image management, editing and sharing tools.

Other features

Additional tools that enhance Capture NX's unique capabilities include: Browser, Batch Processing, Edit List, Red-Eye Reduction, Version, Advanced Noise Reduction and other useful functions.

Capture NX newly offers a range of selective tools

for applying over 25 enhancement styles, including



Image quality mode: RAW (NEF) • Lens: AF-S VR Zoom-Nikkor 24-120mm f/3.5-5.6G IF-ED • Exposure mode: [A] 1/100 second, f/11 • White balance: Cloudy • Sensitivity: ISO-equiv. 100



Image quality mode: RAW (NEF) • Lens: AF-S VR Zoom-Nikkor 24-120mm f/3.5-5.6G IF-ED • Exposure mode: [M] 1/60 second, f/8 • White balance: Flash • Sensitivity: ISO-equiv. 100



Vic Huber

A veteran of more than twenty years, Vic Huber's photography career ranges from magazine editorial work to national and global advertising campaigns. While the core of his work lies in automotive photography, his passion for his art is equally demonstrated in his landscape, travel and model photography. http://www.vichuber.com

Dallas Carroll

Combining the sensitivities of his diverse artistic experience with a wealth of computer software knowledge, Dallas Carroll brings the sophistication of an artist to the technical realm of digital imaging. While working on various corporate advertising projects, he continues to adopt the latest imaging tools as he pushes the limits of creativity.

- Image quality mode: RAW (NEF)
 Lens: AF-S VR Zoom-Nikkor 24-120mm
 f/3.5-5.6G IF-ED





Nicolaas de Bruin & Melita

Fashion/beauty photographer Nicolaas de Bruin and makeup artist/hair stylist Melita collaborate to produce photographs for fashion and commercial clients. Their work appears regularly in magazine fashion and beauty editorials, and in a range of major advertising campaigns. http://www.ndbm-photo.com



Image quality mode: RAW (NEF) • Lens: AF-S VR Zoom-Nikkor 70-200mm f/2.8G IF-ED
• Exposure mode: [M] 1/125 second, f/9
• White balance: Selected color temperature (4500K) • Sensitivity: ISO-equiv. 100





"I need a system that can match any photo opportunity that arises. I need to know the equipment I have can capture the moment exactly the way I envision it, and the D2xs has the system capabilities to do so."

Vic Huber



Image quality mode: RAW (NEF) • Lens: AF-S DX Zoom-Nikkor 17-55mm f/2.8G IF-ED
• Exposure mode: [M] 30 seconds, f/22 • White balance: Cloudy • Sensitivity: ISO-equiv.100

System quality —

Nikkor lenses and the Creative Lighting System enhance creative possibilities

Tight integration with all components of Nikon's Total Imaging System assures compatibility across the lineup of Nikkor lenses for access to the best available optics. Full support for Nikon's advanced Creative Lighting System removes all limits from creative lighting options. Flexibility to meet a wide range of needs and true Nikon quality in every image; with the D2xs.

Nikkor lenses

Continuing the tradition of employing the Nikon F lens mount, the D2xs offers seamless compatibility with the comprehensive lineup of high-quality AF and AF-S Nikkor lenses favored by professionals for their superb color, razor-sharp images and consistently excellent autofocus performance. DX Format digital SLR photographers also have the benefit of choosing from the growing family of custom-designed DX Nikkor lenses, which provide wider picture angles, higher performance, and outstanding center-to-edge-to-corner image quality. The use of manual Nikkor lenses is also supported.

AF-S VR Micro-Nikkor 105mm f/2.8G IF-ED

The world's first macro lens equipped with SWM (Silent Wave Motor) and VR II (Vibration Reduction) technologies also includes Nano Crystal Coat, Extra Low Dispersion (ED) glass and Internal Focusing (IF). Incorporating Nikon VR technology in a Micro-Nikkor lens improves hand-held close-up photography by minimizing the effects of camera shake on picture sharpness, and by providing a stable viewfinder image for easier composition.

Note: When used with the D2xs or any DX Format SLR, all AF, AF-S and DX Nikkor lenses have a picture angle comparable to 1.5x that of 35mm [135] format

Function Compatibility Chart (IX-Nikkor lenses cannot be used)

	Camera setting		Focus mode			sure de		/leterin system	
١.		S	M (with electronic	м	Р	Α		Q	(0)
L	ens/accessory	С	rangefinder)	141	S	M	3D	Color	[•] ³
	Type G or D AF Nikkor ²	√	1	V	√	V	\ \		√3
ဂ	AF-S, AF-I Nikkor	,	· ·	٧	, v				,
윤	PC-Micro Nikkor 85 mm f/2.8D ⁴	_	√5	√	-	√6	√	-	√3
lenses	AF-S / AF-I Teleconverter 7	√8	√8	1	\	√	√	-	√3
Se	Other AF Nikkor	√9	√9	√	V	V		V	√3
8,	(except lenses for F3AF)	1/10	No.	V	\ \	\ \	-	\ \	Α,
	AI-P Nikkor	_	√10	1	\	√	-	\	√3
	AI-, AI-S, or Series E Nikkor ¹²		√10	√		√13		√14	√15
	Al modified Nikkor	_	V	V	_	\ \ \ \ \ \ \ \ \ \ \ \ \ \ \ \ \ \ \	-	٧	٧.٠
z	Medical Nikkor 120 mm f/4	_	√	1	-	√16	-	-	_
Non-CPU	Reflex Nikkor	_	_	√	T -	√13		Ι-	√15
핚	PC-Nikkor	_	√5	√	_	√17	_	Ι-	√
Ě	AI-type Teleconverter 18	_	√8	1	-	√13	-	√14	√15
lenses	TC-16A AF Teleconverter	√8	√8	√	T -	√13		√14	√15
	PB-6 Bellows		√8	-1		√20			-1
=	Focusing Attachment ¹⁹	_	1	٧	_	\V-0	-	-	٧
	Auto extension rings (PK-series		√8	√		√13			-1
	11A, 12, or 13; PN-11)	_	\ \frac{1}{2}	٧	-	\ v.o	-	-	٧

1 IX-Nikkor lenses cannot be used. 2 Vibration Reduction (VR) supported with VR lenses. 3 Spot metering meters selected focus area. 4 The camera's exposure metering and flash control systems do not work properly when shifting and/or tilting the lens, or when an aperture other than the maximum aperture is used. 5 Electronic rangefinder canno be used with shifting or tilting. 6 Manual exposure mode only. 7 See teleconverter manual for list of compatible lenses. 8 With maximum effective aperture of f/5.6 or faster. 9 When focusing at minimum focus distance with AF 80-200 mm Al-type Teleconverter f/2.8S, AF 35-70 mm f/2.8S, new AF 28-85 mm f/3.5-4.5S, or AF 28-85 mm f/3.5-4.5S lens at maximum zoom, in-focus indicator may be displayed when image on matte screen in viewfinder is not in focus. Adjust focus manually until image in viewfinder is in focus. 10 With maximum aperture of t/5.6 or faster. Some lenses cannot be used. 12 Range of rotation for Al 80-200 mm t/2.8S ED tripod mount limited by camera body. Filters cannot be exchanged while Al 200-400 mm t/4S ED is mounted on camera. 13 lf maximum aperture is specified using Non-CPU lens data option in shooting menu, aperture value will be displayed in viewfinder and top control panel. 14 Can be used only if lens focal length and maximum aperture are specified using Non-CPU lens data option in shooting menu. Use spot or center-weighted metering if desired results are not achieved. 15 For improved precision, specify lens focal length and maximum aperture using Non-CPU lens data option in shooting menu. 16 Can be used in manual exposure modes at shutter speeds slower than 1/125 s. If maximum aperture is specified using Non-CPU lens data option in shooting menu, aperture value will be displayed in viewfinder and top control panel. 17 Exposure determined by presetting lens aperture. In aperture-priority auto exposure mode, preset aperture using lens aperture ring before performing AE lock or shifting lens. In manual exposure mode, preset aperture using lens aperture ring ar exposure before shifting lens. 18 Exposure compensation required when used with Al 28–85 mm f/3.5–4.5S, Al 35–105 mn f/3.5-4.5S, Al 35-135 mm f/3.5-4.5S, or AF-S 80-200 mm f/2.8D. See teleconverter manual for details. 19 Requires PK-12 or PK-13 auto extension ring. PB-6D may be required depending on camera orientation. 20 Use preset aperture. In manual exposure mode, set aperture using focusing attachment before determining exposure and taking photograp

Note: DX Nikkor lenses are designed exclusively for Nikon digital SLRs and their DX Format Sensor. When selecting a lens for use on a Nikon D-Series SLR, pay special attention to the angle of view that is possible with each selected focal length. All Nikkon D-Series SLRs will provide the same angle of view with each DX Nikkor and AF Nikkor lens. The shorter focal length DX Nikkor optics provide the widest available angle of view

The Creative Lighting System

The D2xs works seamlessly with SB-800, SB-600 and SB-R200 Speedlights. delivering the full benefits of i-TTL flash control's advanced monitor pre-flash, accurate bounce-flash measurement, and comprehensive wireless operation. The SB-800 and SB-600 Speedlights also feature a Wide-Area AF-Assist Illuminator tailored to the D2xs's 11-area Multi-CAM 2000 AF Sensor Module, as well as Auto Zoom flash coverage.

i-TTL Flash Control

Building on the accuracy of the monitor pre-flash, the brighter, shorter i-TTL preflash enables more precise evaluation of flash exposure to achieve outstanding results from better automatic flash balance.

Advanced Wireless Lighting System

Exclusive technology does away with the need for cables and flash meters to provide a totally flexible on-location lighting solution. With an SB-800 or SU-800 serving as the Commander, up to 3 remote groups consisting of any number of SB-800, SB-600 or SB-R200 Speedlights may be freely arranged for total lighting control, Independent mode settings (i-TTL, AA, A, M, Repeating flash and Flash canceled) are available for each group as well as on the Commander, along with full i-TTL control based not only on general output ratios for each group, but also on the measured subject brightness. As a result, each flash output ratio can be set, even if a remote unit is repositioned. Flash compensation within each group can

also be adjusted during operation, with settings easily made and confirmed on the Commander's large dot-matrix LCD. There's also a choice of 4 frequency channels to minimize the risk of interference with other photographer's.



Nikon Close-up Speedlight Commander Kit R1C1

Remote C: Manual

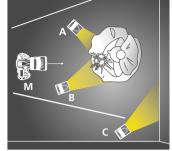
mage quality mode: RAW (NEE)

Lens: AF-S VR Zoom-Nikkor 24-120mm f/3.5-5.6G IF-ED
 Exposure mode: [M] 1/125 second, f/8

White halance: Flas

Sensitivity: ISO-equiv. 400

Speedlight mode settings Master: Flash canceled Remote A: Manual Remote B: Manual



• Flash Color Information

Color information transmitted to the camera's body allows the system to compensate for the effects of voltage and flash duration on the color of an image.

• FV (Flash Value) Lock

The flash equivalent of AE Lock allows photographers to change composition while maintaining a desired flash value.

• AUTO FP High-Speed Sync

Speedlights can be automatically fired at shutter speeds up to 1/8.000 second. providing a dominant fill flash for effective separation of subject and background, even when shooting in bright conditions.

Modeling Flash

A 1-second (approx.) stroboscopic burst is fired, enabling the photographer to visually check for shadows and reflective objects, and to assess overall lighting prior to shooting.

Accessories

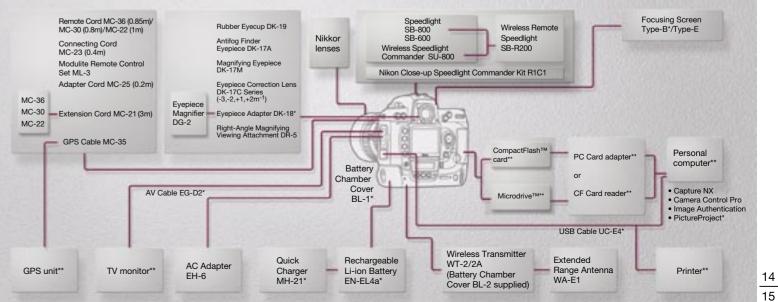
SB-600

SB-800

Nikon offers a full array of accessories to customize system setups for optimum performance matched to the requirements of the assignment.

- The AC Adapter EH-6 provides support for the use of AC power sources.
- Remote control accessories supported by the built-in 10-pin connection terminal include the Remote Cord MC-22/MC-30/MC-36 and Modulite Remote Control Set ML-3.
- The optional Type-E with grid guide is interchangeable with the supplied Type-B Focusing Screen.
- The DR-5 Right-Angle Viewing Attachment can be rotated and easily switches to 2x magnification for greater precision in framing and checking focus.
- NMEA 0183 (ver. 2.01) compliant GPS units can be connected via the optional GPS cable (MC-35) to record latitude, longitude, altitude, heading (direction) and UTC (Coordinated Universal Time) information for each shot
- Pictures can be printed directly to PictBridge-compatible printers.

System Chart



*Supplied accessories **Non-Nikon product

Nikon Digital SL	R Camera D2xs Specifications
Туре	Single-lens reflex digital camera
Effective Pixels	12.4 million
Image Sensor	CMOS sensor, 23.7 x 15.7mm; total pixels: 12.84 million
Image Size (pixels)	Full image: 4,288 x 2,848(L), 3,216 x 2,136(M), 2,144 x 1,424(S)
	High-speed Crop Image: 3,216 x 2,136(L), 2,400 x 1,600(M), 1,600 x 1,064(S)
Sensitivity	100 to 800 (ISO equivalent); HI-0.3, HI-0.5, HI-0.7, HI-1 and HI-2 available
Storage Media	CompactFlash™ (CF) Card (Type I/II) and Microdrive™
Storage System	NEF (12-bit uncompressed or compressed RAW),
	Exif 2.21, DCF 2.0 and DPOF compliant
	(uncompressed TIFF-RGB or compressed JPEG)
Storage (number of frames)	For details, refer to page 9
Shooting Modes	1) Single frame shooting [S] mode: advances one frame for each shutter release
	2) Continuous high shooting [CH] mode: Full Image; 5 frames per
	second (fps)/High-speed Crop Image; 8 frames per second (fps)
	3) Continuous low shooting [CL] mode: Full Image; 1 to 4 frames per
	second (fps) (selectable in menu)/High-speed Crop Image;
	1 to 7 frames per second (fps) (selectable in menu)
	4) Self-timer mode: time duration can be set
	5) Mirror up mode: first press: mirror up, second press: release
White Balance	1) Auto (hybrid with 1,005-pixel RGB Sensor, CMOS image sensor and
TTIME Data 100	external Ambient Light Sensor)
	2) Manual (6 steps with fine tuning)
	3) Preset (5 settings)
	4) Color temperature setting in Kelvin (select from 31 steps)
	5) White balance bracketing (2 to 9 frames adjustable in 10, 20, 30
LCD Monitor	MIRED steps) 2.5-in., 230,000-dot, low temp. polysilicon TFT LCD with white LED
LGD MONITOR	backlighting; Backlight/brightness adjustment available
Dischards Franklan	
Playback Function	1) Full frame, 2) Thumbnail (4/9 segments), 3) Zoom, 4) Slideshow,
51.5	5) RGB Histogram indication, Shooting data and Highlight point display
Delete Function	1) Card format, 2) All frames delete, 3) Selected frames delete
Video Output	NTSC or PAL (selectable in menu)
Interface	USB 2.0 (Hi-Speed) (Mini-B connector)
	FTP file transfer and PTP/IP camera control/file transfer is available with
	optional WT-2/2A (IEEE 802.11b/g) Wireless transmitter; FTP file transfer
	compatibility with WT-1/1A (IEEE 802.11b)
	CF Card Slot Type II: supports firmware updates via CF cards
Voice Memo	Record mode: Automatic or manual recording at shooting or playback,
	Max. recording time: 60 seconds
	Playback mode: Built-in speaker or Audio Video Cable
	File format: Mono WAV file
Text Input	Up to 36 characters of alphanumeric text input is available with LCD monitor
	and multi-selector; stored in Exif header
Usable Lenses	1) AF Nikkor (including AF-S, DX, VR and D-/G-type): All functions possible
	2) D-type Manual-Focus Nikkor: All functions except autofocus and some
	exposure modes available
	3) AF Nikkor other than D-/G-type: All functions except 3D-Color Matrix
	Metering II and 3D Multi-Sensor Balanced Fill-Flash possible
	4) AI-P Nikkor: All functions except 3D-Color Matrix Metering II,
	3D Multi-Sensor Balanced Fill-Flash and AF possible
	5) Non-CPU Al Nikkor: Usable in [A] or [M] mode with Matrix Metering,
	Center-Weighted and Spot Metering available
	Indication of aperture No., after user inputs the aperture f/No. and focal
	length F=mm by multi-selector operation
	Electronic rangefinder usable with maximum aperture of f/5.6 or faster
Picture Angle	Full Image: Approx. 1.5x focal length in 35mm [135] format equivalent
	High-speed Crop Image: Approx. 2x focal length in 35mm [135] format equivalent
Viewfinder	Optical-type fixed eye-level pentaprism; Built-in diopter adjustment (-3 to
	+1m ⁻¹), Eyepiece shutter provided
Eyepoint	19.9mm (at -1.0m ⁻¹)
Focusing Screen	BriteView Clear Matte Screen III; supplied Type-B or
i ocusing ociden	
Vioufindor Frama Causana	optional Type-E with grid
Viewfinder Frame Coverage	
Viewfinder Magnification	Approx. 0.86x with 50mm f/1.4 lens set to infinity and -1.0m ⁻¹
Reflex Mirror	Automatic, instant-return type
Lens Aperture	Instant-return type, with Depth-of-field Preview Button
Autofocus	TTL phase detection, Nikon Multi-CAM 2000 autofocus module;
	Detection range: EV -1 to +19 (Right edge/Left edge AF range: EV 0 to +19)
	(at normal temperature [20°C/68°F], ISO 100 equivalent)
Lens Servo	1) Single servo AF [S], 2) Continuous servo AF [C], 3) Manual focus [M]
	Focus Tracking automatically activated by subject's status in [S] or [C] AF
	Focus Tracking automatically activated by subject's status in [S] or [C] AF Selectable from 11 focus areas (High-speed Crop: 9 focus areas)
Focus Area AF Area Modes	Focus Tracking automatically activated by subject's status in [S] or [C] AF

Focus Lock	
	Focus is locked by pressing AE-L/AF-L button or lightly pressing shutter release button in [S] AF
Exposure Metering System	TTL full-aperture exposure metering system;
Exposure Metering System	
	D-/G-type Nikkor lenses support 3D-Color Matrix Metering II using the
	1,005-pixel RGB Sensor while other AF Nikkor lenses with built-in CPUs
	support Matrix Metering (Non-CPU lenses require manual input of lens data
	2) Center-Weighted Metering (75% of the meter's sensitivity concentrated
	on the 8mm dia. circle) given to 6, 10 or 13mm dia. circle in center of
	frame, or weighting based on average of entire frame
	3) Spot Metering (3mm dia. circle, approx. 2% of entire frame); metering position
	can be linked to the focus area when using Nikkor lenses with built-in CPU
Exposure Metering Range	1) 3D-Color Matrix Metering II: EV 0 to 20
	2) Center-Weighted Metering: EV 0 to 20
	3) Spot Metering: EV 2 to 20
	(at normal temperature [20°C/68°F], ISO 100 equivalent, f/1.4 lens)
Exposure Meter Coupling	CPU and AI (Automatic maximum aperture Indexing)
Exposure Modes	1) [P] Programmed Auto with flexible program
	2) [S] Shutter-priority Auto
	3) [A] Aperture-priority Auto
	4) [M] Manual
Exposure Compensation	±5 EV increments of 1/3, 1/2 or 1 EV
Auto Exposure Lock	Detected exposure value locked by pressing AE-L/AF-L button
Auto Exposure Bracketing	Number of shots: 2 to 9 frames
	Compensation steps: 1/3, 1/2, 2/3, or 1 EV steps
Shutter	Electronically-controlled vertical-travel focal plane shutter, 30 to 1/8,000 see
-	in steps of 1/3, 1/2 or 1 EV, bulb
Syna Contact	
Sync Contact	X-contact only: flash synchronization at up to 1/250 sec.
Flash Control	Creative Lighting System: i-TTL Balanced Fill-Flash controlled by TTL
	Sensor with Nikon Speedlight SB-800/600: Advanced Wireless Lighting
	FV (Flash Value) Lock, Flash Color Information Communication for Auto
	White Balance, Auto FP High-Speed Flash Sync, Modeling Flash
	2) D-TTL Balanced Fill-Flash: When used with the Speedlight SB-80DX/50D
	and in accordance with the mounted lens, five-segment TTL Multi Sensor
	control makes available 3D Multi-Sensor Balanced Fill-Flash, Multi-Sensor
	Balanced Fill-Flash, and Standard D-TTL Balanced Fill-Flash
	3) AA (Auto Aperture-type) Flash available when used with SB-800/80D
	and lens with built-in CPU
	4) Non-TTL Auto Flash (A-type Flash) with a Speedlight such as
	4) Non-TTL Auto Flash (A-type Flash) with a Speedlight such as SB-800/30/27/22s etc.
Flash Sync Modes	4) Non-TTL Auto Flash (A-type Flash) with a Speedlight such as SB-800/30/27/22s etc. 5) Range-priority manual available with SB-800
Flash Sync Modes	4) Non-TTL Auto Flash (A-type Flash) with a Speedlight such as SB-800/30/27/22s etc. 5) Range-priority manual available with SB-800 1) Front-curtain sync (normal sync), 2) Red-eye reduction,
	4) Non-TTL Auto Flash (A-type Flash) with a Speedlight such as SB-800/30/27/22s etc. 5) Range-priority manual available with SB-800 1) Front-curtain sync (normal sync), 2) Red-eye reduction, 3) Red-eye reduction with slow sync, 4) Slow sync, 5) Rear-curtain sync
	4) Non-TTL Auto Flash (A-type Flash) with a Speedlight such as SB-800/30/27/22s etc. 5) Range-priority manual available with SB-800 1) Front-curtain sync (normal sync), 2) Red-eye reduction,
	4) Non-TTL Auto Flash (A-type Flash) with a Speedlight such as SB-800/30/27/22s etc. 5) Range-priority manual available with SB-800 1) Front-curtain sync (normal sync), 2) Red-eye reduction, 3) Red-eye reduction with slow sync, 4) Slow sync, 5) Rear-curtain sync
Ready-light	4) Non-TTL Auto Flash (A-type Flash) with a Speedlight such as SB-800/30/27/22s etc. 5) Range-priority manual available with SB-800 1) Front-curtain sync (normal sync), 2) Red-eye reduction, 3) Red-eye reduction with slow sync, 4) Slow sync, 5) Rear-curtain sync Lights up when flash fully charged with Speedlight SB-800/600/80DX/28DX/50DX; blinks for full output warning
Ready-light Accessory Shoe	4) Non-TTL Auto Flash (A-type Flash) with a Speedlight such as SB-800/30/27/22s etc. 5) Range-priority manual available with SB-800 1) Front-curtain sync (normal sync), 2) Red-eye reduction, 3) Red-eye reduction with slow sync, 4) Slow sync, 5) Rear-curtain sync Lights up when flash fully charged with Speedlight SB-800/600/80DX/28DX/50DX; blinks for full output warning Standard ISO hot-shoe contact with safely lock provided
Ready-light Accessory Shoe Sync Terminal	4) Non-TTL Auto Flash (A-type Flash) with a Speedlight such as SB-800/30/27/22s etc. 5) Range-priority manual available with SB-800 1) Front-curtain sync (normal sync), 2) Red-eye reduction, 3) Red-eye reduction with slow sync, 4) Slow sync, 5) Rear-curtain sync Lights up when flash fully charged with Speedlight SB-800/600/80DX/28DX/50DX; blinks for full output warning Standard ISO hot-shoe contact with safely lock provided ISO 519 standard terminal, lock screw provided
Ready-light Accessory Shoe Sync Terminal Self-timer	4) Non-TTL Auto Flash (A-type Flash) with a Speedlight such as SB-800/30/27/22s etc. 5) Range-priority manual available with SB-800 1) Front-curtain sync (normal sync), 2) Red-eye reduction, 3) Red-eye reduction with slow sync, 4) Slow sync, 5) Rear-curtain sync Lights up when flash fully charged with Speedlight SB-800/600/80DX/28DX/50DX; blinks for full output warning Standard ISO hot-shoe contact with safely lock provided ISO 519 standard terminal, lock screw provided Electronically controlled timer with 2 to 20 seconds duration
Ready-light Accessory Shoe Sync Terminal Self-timer	4) Non-TTL Auto Flash (A-type Flash) with a Speedlight such as SB-800/30/27/22s etc. 5) Range-priority manual available with SB-800 1) Front-curtain sync (normal sync), 2) Red-eye reduction, 3) Red-eye reduction with slow sync, 4) Slow sync, 5) Rear-curtain sync Lights up when flash fully charged with Speedlight SB-800/600/80DX/28DX/50DX; blinks for full output warning Standard ISO hot-shoe contact with safely lock provided ISO 519 standard terminal, lock screw provided
Ready-light Accessory Shoe Sync Terminal Self-timer Depth-of-field Preview Buttor	4) Non-TTL Auto Flash (A-type Flash) with a Speedlight such as SB-800/30/27/22s etc. 5) Range-priority manual available with SB-800 1) Front-curtain sync (normal sync), 2) Red-eye reduction, 3) Red-eye reduction with slow sync, 4) Slow sync, 5) Rear-curtain sync Lights up when flash fully charged with Speedlight SB-800/600/80DX/28DX/50DX; blinks for full output warning Standard ISO hot-shoe contact with safely lock provided ISO 519 standard terminal, lock screw provided Electronically controlled timer with 2 to 20 seconds duration
Ready-light Accessory Shoe Sync Terminal Self-timer Depth-of-field Preview Buttor Remote Control	4) Non-TTL Auto Flash (A-type Flash) with a Speedlight such as SB-800/30/27/22s etc. 5) Range-priority manual available with SB-800 1) Front-curtain sync (normal sync), 2) Red-eye reduction, 3) Red-eye reduction with slow sync, 4) Slow sync, 5) Rear-curtain sync Lights up when flash fully charged with Speedlight SB-800/600/80DX/28DX/50DX; blinks for full output warning Standard ISO hot-shoe contact with safely lock provided ISO 519 standard terminal, lock screw provided Electronically controlled timer with 2 to 20 seconds duration Stop-down lens aperture by pressing Depth-of-field Preview Button Via 10-pin remote terminal
Ready-light Accessory Shoe Sync Terminal Self-timer Depth-of-field Preview Buttor Remote Control	4) Non-TTL Auto Flash (A-type Flash) with a Speedlight such as SB-800/30/27/22s etc. 5) Range-priority manual available with SB-800 1) Front-curtain sync (normal sync), 2) Red-eye reduction, 3) Red-eye reduction with slow sync, 4) Slow sync, 5) Rear-curtain sync Lights up when flash fully charged with Speedlight SB-800/600/80DX/28DX/50DX; blinks for full output warning Standard ISO hot-shoe contact with safely lock provided ISO 519 standard terminal, lock screw provided Electronically controlled timer with 2 to 20 seconds duration stop-down lens aperture by pressing Depth-of-field Preview Button Via 10-pin remote terminal NMEA 0183 (ver. 2.01) Interface standard supported with
Ready-light Accessory Shoe Sync Terminal Self-timer Depth-of-field Preview Buttor Remote Control GPS	4) Non-TTL Auto Flash (A-type Flash) with a Speedlight such as SB-800/30/27/22s etc. 5) Range-priority manual available with SB-800 1) Front-curtain sync (normal sync), 2) Red-eye reduction, 3) Red-eye reduction with slow sync, 4) Slow sync, 5) Rear-curtain sync Lights up when flash fully charged with Speedlight SB-800/600/80DX/28DX/50DX; blinks for full output warning Standard ISO hot-shoe contact with safely lock provided ISO 519 standard terminal, lock screw provided Electronically controlled timer with 2 to 20 seconds duration 1) Stop-down lens aperture by pressing Depth-of-field Preview Button Via 10-pin remote terminal NMEA 0183 (ver. 2.01) Interface standard supported with 9-pin D-sub cable (optional) and GPS Cable MC-35 (optional)
Ready-light Accessory Shoe Sync Terminal Self-timer Depth-of-field Preview Buttor Remote Control GPS	4) Non-TTL Auto Flash (A-type Flash) with a Speedlight such as SB-800/30/27/22s etc. 5) Range-priority manual available with SB-800 1) Front-curtain sync (normal sync), 2) Red-eye reduction, 3) Red-eye reduction with slow sync, 4) Slow sync, 5) Rear-curtain sync Lights up when flash fully charged with Speedlight SB-800/600/80DX/ 28DX/50DX; blinks for full output warning Standard ISO hot-shoe contact with safely lock provided ISO 519 standard terminal, lock screw provided Electronically controlled timer with 2 to 20 seconds duration 1) Stop-down lens aperture by pressing Depth-of-field Preview Button Via 10-pin remote terminal NMEA 0183 (ver. 2.01) Interface standard supported with 9-pin D-sub cable (optional) and GPS Cable MC-35 (optional) English, French, German, Spanish, Italian, Dutch, Swedish,
Ready-light Accessory Shoe Sync Terminal Self-timer Depth-of-field Preview Buttor Remote Control GPS Supported Languages	4) Non-TTL Auto Flash (A-type Flash) with a Speedlight such as SB-800/30/27/22s etc. 5) Range-priority manual available with SB-800 1) Front-curtain sync (normal sync), 2) Red-eye reduction, 3) Red-eye reduction with slow sync, 4) Slow sync, 5) Rear-curtain sync Lights up when flash fully charged with Speedlight SB-800/600/80DX/28DX/50DX; blinks for full output warning Standard ISO hot-shoe contact with safely lock provided ISO 519 standard terminal, lock screw provided Electronically controlled timer with 2 to 20 seconds duration 1) Stop-down lens aperture by pressing Depth-of-field Preview Button Via 10-pin remote terminal NMEA 0183 (ver. 2.01) Interface standard supported with 9-pin D-sub cable (optional) and GPS Cable MC-35 (optional)
Ready-light Accessory Shoe Sync Terminal Self-timer Depth-of-field Preview Buttor Remote Control GPS Supported Languages	4) Non-TTL Auto Flash (A-type Flash) with a Speedlight such as SB-800/30/27/22s etc. 5) Range-priority manual available with SB-800 1) Front-curtain sync (normal sync), 2) Red-eye reduction, 3) Red-eye reduction with slow sync, 4) Slow sync, 5) Rear-curtain sync Lights up when flash fully charged with Speedlight SB-800/600/80DX/ 28DX/50DX; blinks for full output warning Standard ISO hot-shoe contact with safely lock provided ISO 519 standard terminal, lock screw provided Electronically controlled timer with 2 to 20 seconds duration 1) Stop-down lens aperture by pressing Depth-of-field Preview Button Via 10-pin remote terminal NMEA 0183 (ver. 2.01) Interface standard supported with 9-pin D-sub cable (optional) and GPS Cable MC-35 (optional) English, French, German, Spanish, Italian, Dutch, Swedish,
Ready-light Accessory Shoe Sync Terminal Self-timer Depth-of-field Preview Buttor Remote Control GPS Supported Languages	4) Non-TTL Auto Flash (A-type Flash) with a Speedlight such as SB-800/30/27/22s etc. 5) Range-priority manual available with SB-800 1) Front-curtain sync (normal sync), 2) Red-eye reduction, 3) Red-eye reduction with slow sync, 4) Slow sync, 5) Rear-curtain sync Lights up when flash fully charged with Speedlight SB-800/600/80DX/28DX/50DX; blinks for full output warning Standard ISO hot-shoe contact with safely lock provided ISO 519 standard terminal, lock screw provided Electronically controlled timer with 2 to 20 seconds duration not stop-down lens aperture by pressing Depth-of-field Preview Button Via 10-pin remote terminal NMEA 0183 (ver. 2.01) Interface standard supported with 9-pin D-sub cable (optional) and GPS Cable MC-35 (optional) English, French, German, Spanish, Italian, Dutch, Swedish, Simplified Chinese, Korean, Japanese (selectable in menu) Rechargeable Li-ion Battery EN-EL4a (11.1V DC),
Ready-light Accessory Shoe Sync Terminal Self-timer Depth-of-field Preview Buttor Remote Control GPS Supported Languages Power Requirements	4) Non-TTL Auto Flash (A-type Flash) with a Speedlight such as SB-800/30/27/22s etc. 5) Range-priority manual available with SB-800 1) Front-curtain sync (normal sync), 2) Red-eye reduction, 3) Red-eye reduction with slow sync, 4) Slow sync, 5) Rear-curtain sync Lights up when flash fully charged with Speedlight SB-800/600/80DX/ 28DX/50DX; blinks for full output warning Standard ISO hot-shoe contact with safely lock provided ISO 519 standard terminal, lock screw provided Electronically controlled timer with 2 to 20 seconds duration 10 Stop-down lens aperture by pressing Depth-of-field Preview Button Via 10-pin remote terminal NMEA 0183 (ver. 2.01) Interface standard supported with 9-pin D-sub cable (optional) and GPS Cable MC-35 (optional) English, French, German, Spanish, Italian, Dutch, Swedish, Simplified Chinese, Korean, Japanese (selectable in menu) Rechargeable Li-ion Battery EN-EL4a (11.1V DC), Quick Charger MH-21, AC Adapter EH-6 (optional)
Ready-light Accessory Shoe Sync Terminal Self-timer Depth-of-field Preview Buttor Remote Control GPS Supported Languages Power Requirements	4) Non-TTL Auto Flash (A-type Flash) with a Speedlight such as SB-800/30/27/22s etc. 5) Range-priority manual available with SB-800 1) Front-curtain sync (normal sync), 2) Red-eye reduction, 3) Red-eye reduction with slow sync, 4) Slow sync, 5) Rear-curtain sync Lights up when flash fully charged with Speedlight SB-800/600/80DX/28DX/50DX; blinks for full output warning Standard ISO hot-shoe contact with safely lock provided ISO 519 standard terminal, lock screw provided Electronically controlled timer with 2 to 20 seconds duration Stop-down lens aperture by pressing Depth-of-field Preview Button Via 10-pin remote terminal NMEA 0183 (ver. 2.01) Interface standard supported with 9-pin D-sub cable (optional) and GPS Cable MC-35 (optional) English, French, German, Spanish, Italian, Dutch, Swedish, Simplified Chinese, Korean, Japanese (selectable in menu) Rechargeable Li-lon Battery EN-EL4a (11.1V DC), Quick Charger MH-21, AC Adapter EH-6 (optional) The LCD monitor on the camera back displays the following information
Ready-light Accessory Shoe Sync Terminal Self-timer Depth-of-field Preview Buttor Remote Control GPS Supported Languages Power Requirements	4) Non-TTL Auto Flash (A-type Flash) with a Speedlight such as SB-800/30/27/22s etc. 5) Range-priority manual available with SB-800 1) Front-curtain sync (normal sync), 2) Red-eye reduction, 3) Red-eye reduction with slow sync, 4) Slow sync, 5) Rear-curtain sync Lights up when flash fully charged with Speedlight SB-800/600/80DX/ 28DX/50DX; blinks for full output warning Standard ISO hot-shoe contact with safely lock provided ISO 519 standard terminal, lock screw provided Electronically controlled timer with 2 to 20 seconds duration 1 Stop-down lens aperture by pressing Depth-of-field Preview Button Via 10-pin remote terminal NMEA 0183 (ver. 2.01) Interface standard supported with 9-pin D-sub cable (optional) and GPS Cable MC-35 (optional) English, French, German, Spanish, Italian, Dutch, Swedish, Simplified Chinese, Korean, Japanese (selectable in menu) Rechargeable Li-ion Battery EN-EL4a (11.1V DC), Quick Charger MH-21, AC Adapter EH-6 (optional) The LCD monitor on the camera back displays the following information about the EN-EL4a battery: 1) Remaining charge (%); 2) No. of shots taken
Ready-light Accessory Shoe Sync Terminal Self-timer Depth-of-field Preview Buttor Remote Control GPS Supported Languages Power Requirements	4) Non-TTL Auto Flash (A-type Flash) with a Speedlight such as SB-800/30/27/22s etc. 5) Range-priority manual available with SB-800 1) Front-curtain sync (normal sync), 2) Red-eye reduction, 3) Red-eye reduction with slow sync, 4) Slow sync, 5) Rear-curtain sync Lights up when flash fully charged with Speedlight SB-800/600/80DX/ 28DX/50DX; blinks for full output warning Standard ISO hot-shoe contact with safely lock provided ISO 519 standard terminal, lock screw provided ISO 519 standard terminal, lock screw provided Electronically controlled timer with 2 to 20 seconds duration 1 stop-down lens aperture by pressing Depth-of-field Preview Button Via 10-pin remote terminal NMEA 0183 (ver. 2.01) Interface standard supported with 9-pin D-sub cable (optional) and GPS Cable MC-35 (optional) English, French, German, Spanish, Italian, Dutch, Swedish, Simplified Chinese, Korean, Japanese (selectable in menu) Rechargeable Li-ion Battery EN-EL4a (11.1V DC), Quick Charger MH-21, AC Adapter EH-6 (optional) The LCD monitor on the camera back displays the following information about the EN-EL4a battery: 1) Remaining charge (%); 2) No. of shots taken since last charge; 3) Calibration status (Recommended/Not required);
Ready-light Accessory Shoe Sync Terminal Self-timer Depth-of-field Preview Buttor Remote Control GPS Supported Languages Power Requirements	4) Non-TTL Auto Flash (A-type Flash) with a Speedlight such as SB-800/30/27/22s etc. 5) Range-priority manual available with SB-800 1) Front-curtain sync (normal sync), 2) Red-eye reduction, 3) Red-eye reduction with slow sync, 4) Slow sync, 5) Rear-curtain sync Lights up when flash fully charged with Speedlight SB-800/600/80DX/ 28DX/50DX; blinks for full output warning Standard ISO hot-shoe contact with safely lock provided ISO 519 standard terminal, lock screw provided ISO 519 standard terminal, lock screw provided Electronically controlled timer with 2 to 20 seconds duration 1 stop-down lens aperture by pressing Depth-of-field Preview Button Via 10-pin remote terminal NMEA 0183 (ver. 2.01) Interface standard supported with 9-pin D-sub cable (optional) and GPS Cable MC-35 (optional) English, French, German, Spanish, Italian, Dutch, Swedish, Simplified Chinese, Korean, Japanese (selectable in menu) Rechargeable Li-ion Battery EN-EL4a (11.1V DC), Quick Charger MH-21, AC Adapter EH-6 (optional) The LCD monitor on the camera back displays the following information about the EN-EL4a battery: 1) Remaining charge (%); 2) No. of shots taken since last charge; 3) Calibration status (Recommended/Not required);
Ready-light Accessory Shoe Sync Terminal Self-timer Depth-of-field Preview Buttor Remote Control GPS Supported Languages Power Requirements Battery Monitoring System	4) Non-TTL Auto Flash (A-type Flash) with a Speedlight such as SB-800/30/27/22s etc. 5) Range-priority manual available with SB-800 1) Front-curtain sync (normal sync), 2) Red-eye reduction, 3) Red-eye reduction with slow sync, 4) Slow sync, 5) Rear-curtain sync Lights up when flash fully charged with Speedlight SB-800/600/80DX/ 28DX/50DX; blinks for full output warning Standard ISO hot-shoe contact with safely lock provided ISO 519 standard terminal, lock screw provided Electronically controlled timer with 2 to 20 seconds duration 1 Stop-down lens aperture by pressing Depth-of-field Preview Button Via 10-pin remote terminal NMEA 0183 (ver. 2.01) Interface standard supported with 9-pin D-sub cable (optional) and GPS Cable MC-35 (optional) English, French, German, Spanish, Italian, Dutch, Swedish, Simplified Chinese, Korean, Japanese (selectable in menu) Rechargeable Li-ion Battery EN-EL4a (11.1V DC), Quick Charger MH-21, AC Adapter EH-6 (optional) The LCD monitor on the camera back displays the following information about the EN-EL4a battery: 1) Remaining charge (%); 2) No. of shots taken since last charge; 3) Calibration status (Recommended/Not required); 4) Battery life (5 stages)
Ready-light Accessory Shoe Sync Terminal Self-timer Depth-of-field Preview Buttor Remote Control GPS Supported Languages Power Requirements Battery Monitoring System Tripod Socket	4) Non-TTL Auto Flash (A-type Flash) with a Speedlight such as SB-800/30/27/22s etc. 5) Range-priority manual available with SB-800 1) Front-curtain sync (normal sync), 2) Red-eye reduction, 3) Red-eye reduction with slow sync, 4) Slow sync, 5) Rear-curtain sync Lights up when flash fully charged with Speedlight SB-800/600/80DX/28DX/50DX/ blinks for full output warning Standard ISO hot-shoe contact with safely lock provided ISO 519 standard terminal, lock screw provided Electronically controlled timer with 2 to 20 seconds duration Stop-down lens aperture by pressing Depth-of-field Preview Button Via 10-pin remote terminal NMEA 0183 (ver. 2.01) Interface standard supported with 9-pin D-sub cable (optional) and GPS Cable MC-35 (optional) English, French, German, Spanish, Italian, Dutch, Swedish, Simplified Chinese, Korean, Japanese (selectable in menu) Rechargeable Li-ion Battery EN-EL4a (11.1V DC), Quick Charger MH-21, AC Adapter EH-6 (optional) The LCD monitor on the camera back displays the following information about the EN-EL4a battery: 1) Remaining charge (%); 2) No. of shots taken since last charge; 3) Calibration status (Recommended/Not required); 4) Battery life (6 stages)
Ready-light Accessory Shoe Sync Terminal Self-timer Depth-of-field Preview Buttor Remote Control GPS Supported Languages Power Requirements Battery Monitoring System Tripod Socket Dimensions (W x H x D)	4) Non-TTL Auto Flash (A-type Flash) with a Speedlight such as SB-800/30/27/22s etc. 5) Range-priority manual available with SB-800 1) Front-curtain sync (normal sync), 2) Red-eye reduction, 3) Red-eye reduction with slow sync, 4) Slow sync, 5) Rear-curtain sync Lights up when flash fully charged with Speedlight SB-800/600/80DX/ 28DX/50DX; blinks for full output warning Standard ISO hot-shoe contact with safely lock provided ISO 519 standard terminal, lock screw provided Electronically controlled timer with 2 to 20 seconds duration n Stop-down lens aperture by pressing Depth-of-field Preview Button Via 10-pin remote terminal NMEA 0183 (ver. 2.01) Interface standard supported with 9-pin D-sub cable (optional) and GPS Cable MC-35 (optional) English, French, German, Spanish, Italian, Dutch, Swedish, Simplified Chinese, Korean, Japanese (selectable in menu) Rechargeable Li-ion Battery EN-EL4a (11.1V DC), Quick Charger MH-21, AC Adapter EH-6 (optional) The LCD monitor on the camera back displays the following information about the EN-EL4a battery: 1) Remaining charge (%); 2) No. of shots taken since last charge; 3) Calibration status (Recommended/Not required); 4) Battery life (5 stages) 1/4 in. (ISO 1222)
Ready-light Accessory Shoe Sync Terminal Self-timer Depth-of-field Preview Buttor Remote Control GPS Supported Languages Power Requirements Battery Monitoring System Tripod Socket Dimensions (W x H x D) Weight (without battery)	4) Non-TTL Auto Flash (A-type Flash) with a Speedlight such as SB-800/30/27/22s etc. 5) Range-priority manual available with SB-800 1) Front-curtain sync (normal sync), 2) Red-eye reduction, 3) Red-eye reduction with slow sync, 4) Slow sync, 5) Rear-curtain sync Lights up when flash fully charged with Speedlight SB-800/600/80DX/ 28DX/50DX; blinks for full output warning Standard ISO hot-shoe contact with safely lock provided ISO 519 standard terminal, lock screw provided Electronically controlled timer with 2 to 20 seconds duration 1 Stop-down lens aperture by pressing Depth-of-field Preview Button Via 10-pin remote terminal NMEA 0183 (ver. 2.01) Interface standard supported with 9-pin D-sub cable (optional) and GPS Cable MC-35 (optional) English, French, German, Spanish, Italian, Dutch, Swedish, Simplified Chinese, Korean, Japanese (selectable in menu) Rechargeable Li-ion Battery EN-EL4a (11.1V DC), Quick Charger MH-21, AC Adapter EH-6 (optional) The LCD monitor on the camera back displays the following information about the EN-EL4a battery: 1) Remaining charge (%); 2) No. of shots taken since last charge; 3) Calibration status (Recommended/Not required); 4) Battery life (5 stages) 1/4 in. (ISO 1222) Approx. 1,070g (2.4 lbs)
Ready-light Accessory Shoe Sync Terminal Self-timer Depth-of-field Preview Buttor Remote Control GPS Supported Languages Power Requirements Battery Monitoring System Tripod Socket Dimensions (W x H x D) Weight (without battery)	4) Non-TTL Auto Flash (A-type Flash) with a Speedlight such as SB-800/30/27/22s etc. 5) Range-priority manual available with SB-800 1) Front-curtain sync (normal sync), 2) Red-eye reduction, 3) Red-eye reduction with slow sync, 4) Slow sync, 5) Rear-curtain sync Lights up when flash fully charged with Speedlight SB-800/600/80DX/ 28DX/50DX; blinks for full output warning Standard ISO hot-shoe contact with safely lock provided ISO 519 standard terminal, lock screw provided Electronically controlled timer with 2 to 20 seconds duration n Stop-down lens aperture by pressing Depth-of-field Preview Button Via 10-pin remote terminal NMEA 0183 (ver. 2.01) Interface standard supported with 9-pin D-sub cable (optional) and GPS Cable MC-35 (optional) English, French, German, Spanish, Italian, Dutch, Swedish, Simplified Chinese, Korean, Japanese (selectable in menu) Rechargeable Li-ion Battery EN-EL4a (11.1V DC), Quick Charger MH-21, AC Adapter EH-6 (optional) The LCD monitor on the camera back displays the following information about the EN-EL4a battery: 1) Remaining charge (%); 2) No. of shots taken since last charge; 3) Calibration status (Recommended/Not required); 4) Battery life (5 stages) 1/4 in. (ISO 1222)
Ready-light Accessory Shoe Sync Terminal Self-timer Depth-of-field Preview Buttor Remote Control GPS Supported Languages Power Requirements Battery Monitoring System Tripod Socket Dimensions (W x H x D) Weight (without battery)	4) Non-TTL Auto Flash (A-type Flash) with a Speedlight such as SB-800/30/27/22s etc. 5) Range-priority manual available with SB-800 1) Front-curtain sync (normal sync), 2) Red-eye reduction, 3) Red-eye reduction with slow sync, 4) Slow sync, 5) Rear-curtain sync Lights up when flash fully charged with Speedlight SB-800/600/80DX/ 28DX/50DX; blinks for full output warning Standard ISO hot-shoe contact with safely lock provided ISO 519 standard terminal, lock screw provided ISO 519 standard terminal, lock screw provided Electronically controlled timer with 2 to 20 seconds duration 1 Standard 1 SC provided timer with 2 to 20 seconds duration 1 Via 10-pin remote terminal 1 NMEA 0183 (ver. 2.01) Interface standard supported with 1 9-pin D-sub cable (optional) and GPS Cable MC-35 (optional) 1 English, French, German, Spanish, Italian, Dutch, Swedish, 1 Simplified Chinese, Korean, Japanese (selectable in menu) 1 Rechargeable Li-ion Battery EN-EL4a (11.1V DC), 2 Quick Charger MH-21, AC Adapter EH-6 (optional) 1 The LCD monitor on the camera back displays the following information 1 about the EN-EL4a battery: 1) Remaining charge (%); 2) No. of shots taken 1 since last charge; 3) Calibration status (Recommended/Not required); 2 4) Battery life (5 stages) 1/4 in. (ISO 1222) 2 Approx. 157.5 x 149.5 x 85.5mm (6.2 x 5.9 x 3.4 in.) 3 Approx. 1,070g (2.4 lbs) 3 Rechargeable Li-ion Battery EN-EL4a, Quick Charger MH-21, Body Cap,
Ready-light Accessory Shoe Sync Terminal Self-timer Depth-of-field Preview Buttor Remote Control GPS Supported Languages Power Requirements Battery Monitoring System Tripod Socket Dimensions (W x H x D) Weight (without battery)	4) Non-TTL Auto Flash (A-type Flash) with a Speedlight such as SB-800/30/27/22s etc. 5) Range-priority manual available with SB-800 1) Front-curtain sync (normal sync), 2) Red-eye reduction, 3) Red-eye reduction with slow sync, 4) Slow sync, 5) Rear-curtain sync Lights up when flash fully charged with Speedlight SB-800/600/80DX/28DX/50DX; blinks for full output warning Standard IsO hot-shoe contact with safely lock provided IsO 519 standard terminal, lock screw provided Electronically controlled timer with 2 to 20 seconds duration 1 stop-down lens aperture by pressing Depth-of-field Preview Button Via 10-pin remote terminal NMEA 0183 (ver. 2.01) Interface standard supported with 9-pin D-sub cable (optional) and GPS Cable MC-35 (optional) English, French, German, Spanish, Italian, Dutch, Swedish, Simplified Chinese, Korean, Japanese (selectable in menu) Rechargeable Li-ion Battery EN-EL4a (11.1V DC), Quick Charger MH-21, AC Adapter EH-6 (optional) The LCD monitor on the camera back displays the following information about the EN-EL4a battery: 1) Remaining charge (%); 2) No. of shots taken since last charge; 3) Calibration status (Recommended/Not required); 4) Battery life (5 stages) 1/4 in. (ISO 1222) Approx. 1,673 x 149.5 x 85.5mm (6.2 x 5.9 x 3.4 in.) Approx. 1,670g (2.4 lbs) Rechargeable Li-ion Battery EN-EL4a, Quick Charger MH-21, Body Cap, Camera Strap AN-D2Xs, Audio Video Cable EG-D2, USB Cable UC-E4,
Ready-light Accessory Shoe Sync Terminal Self-timer Depth-of-field Preview Buttor Remote Control GPS Supported Languages Power Requirements Battery Monitoring System Tripod Socket Dimensions (W x H x D) Weight (without battery)	4) Non-TTL Auto Flash (A-type Flash) with a Speedlight such as SB-800/30/27/22s etc. 5) Range-priority manual available with SB-800 1) Front-curtain sync (normal sync), 2) Red-eye reduction, 3) Red-eye reduction with slow sync, 4) Slow sync, 5) Rear-curtain sync Lights up when flash fully charged with Speedlight SB-800/600/80DX/ 28DX/50DX; blinks for full output warning Standard ISO hot-shoe contact with safely lock provided ISO 519 standard terminal, lock screw provided Electronically controlled timer with 2 to 20 seconds duration 1 Stop-down lens aperture by pressing Depth-of-field Preview Button Via 10-pin remote terminal NMEA 0183 (ver. 2.01) Interface standard supported with 9-pin D-sub cable (optional) and GPS Cable MC-35 (optional) English, French, German, Spanish, Italian, Dutch, Swedish, Simplified Chinese, Korean, Japanese (selectable in menu) Rechargeable Li-ion Battery EN-EL4a (11.1V DC), Quick Charger MH-21, AC Adapter EH-6 (optional) The LCD monitor on the camera back displays the following information about the EN-EL4a battery: 1) Remaining charge (%); 2) No. of shots taken since last charge; 3) Calibration status (Recommended/Not required); 4) Battery life (5 stages) 1/4 in. (ISO 1222) Approx. 1,070g (2.4 lbs) Rechargeable Li-ion Battery EN-EL4a, Quick Charger MH-21, Body Cap, Camera Strap AN-D2Xs, Audio Video Cable EG-D2, USB Cable UC-E4, LCD Monitor Cover BM-3, Battery Chamber Cover BL-1, Type-B Focusing
Ready-light Accessory Shoe Sync Terminal Self-timer Depth-of-field Preview Buttor Remote Control GPS Supported Languages Power Requirements Battery Monitoring System Tripod Socket Dimensions (W x H x D) Weight (without battery) Supplied Accessories*	4) Non-TTL Auto Flash (A-type Flash) with a Speedlight such as SB-800/30/27/22s etc. 5) Range-priority manual available with SB-800 1) Front-curtain sync (normal sync), 2) Red-eye reduction, 3) Red-eye reduction with slow sync, 4) Slow sync, 5) Rear-curtain sync Lights up when flash fully charged with Speedlight SB-800/600/80DX/ 28DX/50DX; blinks for full output warning Standard ISO hot-shoe contact with safely lock provided ISO 519 standard terminal, lock screw provided ISO 519 standard terminal, lock screw provided Electronically controlled timer with 2 to 20 seconds duration 1 stop-down lens aperture by pressing Depth-of-field Preview Button Via 10-pin remote terminal NMEA 0183 (ver. 2.01) Interface standard supported with 9-pin D-sub cable (optional) and GPS Cable MC-35 (optional) English, French, German, Spanish, Italian, Dutch, Swedish, Simplified Chinese, Korean, Japanese (selectable in menu) Rechargeable Li-ion Battery EN-EL4a (11.1V DC), Quick Charger MH-21, AC Adapter EH-6 (optional) The LCD monitor on the camera back displays the following information about the EN-EL4a battery: 1) Remaining charge (%); 2) No. of shots taken since last charge; 3) Calibration status (Recommended/Not required); 4) Battery life (5 stages) 1/4 in. (ISO 1222) Approx. 1,070g (2.4 lbs) Rechargeable Li-ion Battery EN-EL4a, Quick Charger MH-21, Body Cap, Camera Strap AD-D2Xs, Audio Video Cable EG-D2, USB Cable UC-E4, LCD Monitor Cover BM-3, Battery Chamber Cover BL-1, Type-B Focusing Screen, PictureProject software CD-ROM
Ready-light Accessory Shoe Sync Terminal Self-timer Depth-of-field Preview Buttor Remote Control GPS Supported Languages Power Requirements Battery Monitoring System Tripod Socket Dimensions (W x H x D) Weight (without battery) Supplied Accessories*	4) Non-TTL Auto Flash (A-type Flash) with a Speedlight such as SB-800/30/27/22s etc. 5) Range-priority manual available with SB-800 1) Front-curtain sync (normal sync), 2) Red-eye reduction, 3) Red-eye reduction with slow sync, 4) Slow sync, 5) Rear-curtain sync Lights up when flash fully charged with Speedlight SB-800/600/80DX/ 28DX/50DX; blinks for full output warning Standard ISO hot-shoe contact with safely lock provided ISO 519 standard terminal, lock screw provided ISO 519 standard terminal, lock screw provided Electronically controlled timer with 2 to 20 seconds duration 1 stop-down lens aperture by pressing Depth-of-field Preview Button Via 10-pin remote terminal NMEA 0183 (ver. 2.01) Interface standard supported with 9-pin D-sub cable (optional) and GPS Cable MC-35 (optional) English, French, German, Spanish, Italian, Dutch, Swedish, Simplified Chinese, Korean, Japanese (selectable in menu) Rechargeable Li-ion Battery EN-EL4a (11.1V DC), Quick Charger MH-21, AC Adapter EH-6 (optional) The LCD monitor on the camera back displays the following information about the EN-EL4a battery: 1) Remaining charge (%); 2) No. of shots taken since last charge; 3) Calibration status (Recommended/Not required); 4) Battery life (5 stages) 1/4 in. (ISO 1222) Approx. 1,070g (2.4 lbs) Rechargeable Li-ion Battery EN-EL4a, Quick Charger MH-21, Body Cap, Camera Strap AD-D2Xs, Audio Video Cable EG-D2, USB Cable UC-E4, LCD Monitor Cover BM-3, Battery Chamber Cover BL-1, Type-B Focusing Screen, PictureProject software CD-ROM
Ready-light Accessory Shoe Sync Terminal Self-timer Depth-of-field Preview Buttor Remote Control GPS Supported Languages Power Requirements Battery Monitoring System Tripod Socket Dimensions (W x H x D) Weight (without battery) Supplied Accessories*	4) Non-TTL Auto Flash (A-type Flash) with a Speedlight such as SB-800/30/27/22s etc. 5) Range-priority manual available with SB-800 1) Front-curtain sync (normal sync), 2) Red-eye reduction, 3) Red-eye reduction with slow sync, 4) Slow sync, 5) Rear-curtain sync Lights up when flash fully charged with Speedlight SB-800/600/80DX/ 28DX/50DX; blinks for full output warning Standard ISO hot-shoe contact with safely lock provided ISO 519 standard terminal, lock screw provided ISO 519 standard terminal, lock screw provided Electronically controlled timer with 2 to 20 seconds duration 1 Stop-down lens aperture by pressing Depth-of-field Preview Button Via 10-pin remote terminal NMEA 0183 (ver. 2.01) Interface standard supported with 9-pin D-sub cable (optional) and GPS Cable MC-35 (optional) English, French, German, Spanish, Italian, Dutch, Swedish, Simplified Chinese, Korean, Japanese (selectable in menu) Rechargeable Li-ion Battery EN-EL4a (11.1V DC), Quick Charger MH-21, AC Adapter EH-6 (optional) The LCD monitor on the camera back displays the following information about the EN-EL4a battery: 1) Remaining charge (%s); 2) No. of shots taken since last charge; 3) Calibration status (Recommended/Not required); 4) Battery life (5 stages) 1/4 in. (ISO 1222) Approx. 15.75 x 149.5 x 85.5mm (6.2 x 5.9 x 3.4 in.) Approx. 1.070g (2.4 lbs) Rechargeable Li-ion Battery EN-EL4a, Quick Charger MH-21, Body Cap, Camera Strap AN-D2Xs, Audio Video Cable EG-D2, USB Cable UC-E4, LCD Monitor Cover BM-3, Battery Chamber Cover BL-1, Type-B Focusing Screen, PictureProject software CD-ROM
Ready-light Accessory Shoe Sync Terminal Self-timer	4) Non-TTL Auto Flash (A-type Flash) with a Speedlight such as SB-800/30/27/22s etc. 5) Range-priority manual available with SB-800 1) Front-curtain sync (normal sync), 2) Red-eye reduction, 3) Red-eye reduction with slow sync, 4) Slow sync, 5) Rear-curtain sync Lights up when flash fully charged with Speedlight SB-800/600/80DX/28DX/50DX; blinks for full output warning Standard ISO hot-shoe contact with safely lock provided ISO 519 standard terminal, lock screw provided Electronically controlled timer with 2 to 20 seconds duration Stop-down lens aperture by pressing Depth-of-field Preview Button Via 10-pin remote terminal NMEA 0183 (ver. 2.01) Interface standard supported with 9-pin D-sub cable (optional) and GPS Cable MC-35 (optional) English, French, German, Spanish, Italian, Dutch, Swedish, Simplified Chinese, Korean, Japanese (selectable in menu) Rechargeable Li-ion Battery EN-EL4a (11.1V DC), Quick Charger MH-21, AC Adapter EH-6 (optional) The LCD monitor on the camera back displays the following information about the EN-EL4a battery: 1) Remaining charge (%); 2) No. of shots taken since last charge; 3) Calibration status (Recommended/Not required); 4) Battery life (5 stages) 1/4 in. (ISO 1222) Approx. 1,675 x 149.5 x 85.5mm (6.2 x 5.9 x 3.4 in.) Approx. 1,070g (2.4 lbs) Rechargeable Li-ion Battery EN-EL4a, Quick Charger MH-21, Body Cap, Camera Strap AN-D2Xs, Audio Video Cable EG-D2, USB Cable UC-E4, LCD Monitor Cover BM-3, Battery Chamber Cover BL-1, Type-B Focusing Screen, PictureProject software CD-ROM Wireless Transmitter WT-2/2A, Extended Range Antenna WA-E1, AC Adapt EH-6, Type-E Focusing Screen, Magnifier DG-2, Antifog Finder Eyepiece Dd
Ready-light Accessory Shoe Sync Terminal Self-timer Depth-of-field Preview Buttor Remote Control GPS Supported Languages Power Requirements Battery Monitoring System Tripod Socket Dimensions (W x H x D) Weight (without battery) Supplied Accessories*	4) Non-TTL Auto Flash (A-type Flash) with a Speedlight such as SB-800/30/27/22s etc. 5) Range-priority manual available with SB-800 1) Front-curtain sync (normal sync), 2) Red-eye reduction, 3) Red-eye reduction with slow sync, 4) Slow sync, 5) Rear-curtain sync Lights up when flash fully charged with Speedlight SB-800/600/80DX/ 28DX/50DX; blinks for full output warning Standard ISO hot-shoe contact with safely lock provided ISO 519 standard terminal, lock screw provided Electronically controlled timer with 2 to 20 seconds duration 1 Stop-down lens aperture by pressing Depth-of-fled Preview Button Via 10-pin remote terminal NMEA 0183 (ver. 2.01) Interface standard supported with 9-pin D-sub cable (optional) and GPS Cable MC-35 (optional) English, French, German, Spanish, Italian, Dutch, Swedish, Simplified Chinese, Korean, Japanese (selectable in menu) Rechargeable Li-ion Battery EN-EL4a (11.1V DC), Quick Charger MH-21, AC Adapter EH-6 (optional) The LCD monitor on the camera back displays the following information about the EN-EL4a battery: 1) Remaining charge (%); 2) No. of shots taken since last charge; 3) Calibration status (Recommended/Not required); 4) Battery life (5 stages) 1/4 in. (ISO 1222) Approx. 1,070g (2.4 lbs) Rechargeable Li-ion Battery EN-EL4a, Quick Charger MH-21, Body Cap, Camera Strap AN-D2Xs, Audio Video Cable EG-D2, USB Cable UC-E4, LCD Monitor Cover BM-3, Battery Chamber Cover BL-1, Type-B Focusing Screen, PictureProject software CD-ROM Wireless Transmitter WT-2/2A, Extended Range Antenna WA-E1, AC Adapte EH-6, Type-E Focusing Screen, PictureProject software CD-ROM Wireless Transmitter WT-2/2A, Extended Range Antenna WA-E1, AC Adapte EH-6, Type-E Focusing Screen, PictureProject software CD-ROM
Ready-light Accessory Shoe Sync Terminal Self-timer Depth-of-field Preview Buttor Remote Control GPS Supported Languages Power Requirements Battery Monitoring System Tripod Socket Dimensions (W x H x D) Weight (without battery) Supplied Accessories*	4) Non-TTL Auto Flash (A-type Flash) with a Speedlight such as SB-800/30/27/22s etc. 5) Range-priority manual available with SB-800 1) Front-curtain sync (normal sync), 2) Red-eye reduction, 3) Red-eye reduction with slow sync, 4) Slow sync, 5) Rear-curtain sync Lights up when flash fully charged with Speedlight SB-800/600/80DX/ 28DX/50DX; blinks for full output warning Standard ISO hot-shoe contact with safely lock provided ISO 519 standard terminal, lock screw provided Electronically controlled timer with 2 to 20 seconds duration 1 Stop-down lens aperture by pressing Depth-of-field Preview Button Via 10-pin remote terminal NMEA 0183 (ver. 2.01) Interface standard supported with 9-pin D-sub cable (optional) and GPS Cable MC-35 (optional) English, French, German, Spanish, Italian, Dutch, Swedish, Simplified Chinese, Korean, Japanese (selectable in menu) Rechargeable Li-ion Battery EN-EL4a (11.1V DC), Quick Charger MH-21, AC Adapter EH-6 (optional) The LCD monitor on the camera back displays the following information about the EN-EL4a battery: 1) Remaining charge (%); 2) No. of shots taken since last charge; 3) Calibration status (Recommended/Not required); 4) Battery life (5 stages) 1/4 in. (ISO 122) Approx. 1,070g (2.4 lbs) Rechargeable Li-ion Battery EN-EL4a, Quick Charger MH-21, Body Cap, Camera Strap AN-D2Xs, Audio Video Cable EG-D2, USB Cable UC-E4, LCD Monitor Cover BM-3, Battery Chamber Cover BL-1, Type-B Focusing Screen, PictureProject software CD-ROM Wireless Transmitter WT-2/2A, Extended Range Antenna WA-E1, AC Adapt EH-6, Type-E Focusing Screen, Magniffer DG-2, Antifog Finder Eyepiece DI-77A, Rubber Eyepiece Cup DK-19, Eyepiece Correction Lens DK-17C serie Magnifying Eyepiece DK-17M, Right-Angle Magnifying Viewing Attachment DR-
Ready-light Accessory Shoe Sync Terminal Self-timer Depth-of-field Preview Buttor Remote Control GPS Supported Languages Power Requirements Battery Monitoring System Tripod Socket Dimensions (W x H x D) Weight (without battery) Supplied Accessories*	4) Non-TTL Auto Flash (A-type Flash) with a Speedlight such as SB-800/30/27/22s etc. 5) Range-priority manual available with SB-800 1) Front-curtain sync (normal sync), 2) Red-eye reduction, 3) Red-eye reduction with slow sync, 4) Slow sync, 5) Rear-curtain sync Lights up when flash fully charged with Speedlight SB-800/600/80DX/ 28DX/50DX; blinks for full output warning Standard ISO hot-shoe contact with safely lock provided ISO 519 standard terminal, lock screw provided Electronically controlled timer with 2 to 20 seconds duration 1 Stop-down lens aperture by pressing Depth-of-field Preview Button Via 10-pin remote terminal NMEA 0183 (ver. 2.01) Interface standard supported with 9-pin D-sub cable (optional) and GPS Cable MC-35 (optional) English, French, German, Spanish, Italian, Dutch, Swedish, Simplified Chinese, Korean, Japanese (selectable in menu) Rechargeable Li-ion Battery EN-EL4a (11.1V DC), Quick Charger MH-21, AC Adapter EH-6 (optional) The LCD monitor on the camera back displays the following information about the EN-EL4a battery: 1) Remaining charge (%); 2) No. of shots taken since last charge; 3) Calibration status (Recommended/Not required); 4) Battery life (5 stages) 1/4 in. (ISO 1222) Approx. 1,070g (2.4 lbs) Rechargeable Li-ion Battery EN-EL4a, Quick Charger MH-21, Body Cap, Camera Strap AN-D2Xs, Audio Video Cable EG-D2, USB Cable UC-E4, LCD Monitor Cover BM-3, Battery Chamber Cover BL-1, Type-B Focusing Screen, PictureProject software CD-ROM Wireless Transmitter WT-2/2A, Extended Range Antenna WA-E1, AC Adapt EH-6, Type-E Focusing Screen, Magnifier DG-2, Antifog Finder Eyepiece D1 17A, Rubber Eyepiece Cup DK-19, Eyepiece Correction Lens DK-17C serie

The following memory cards have been tested and approved for use with the D2xs. • SanDisk Corporation: 128MB-8GB (SDCFB, SDCFB(Type II), SDCF2B(Type II), SDCFH (Ultra II), and SDCFX (Extreme III) • Lexar Media Corporation: 128MB-8GB (Entry-level, 40x, Professional 40x with WA, Professional 80x with WA) • MicrodriveTM: 340MB, 512MB, 1GB, 2GB, 4GB, 6GB For more details, please contact the respective media card manufacturer. CF cards not listed above are not guaranteed to operate properly.

♦ Microsoft® and Windows® are either registered trademarks or trademarks of Microsoft Corporation in the United States and/or other countries. ♦ Macintosh® is a registered trademark or a trademark of Apple Computer Inc. in the United States and/or other countries. ♦ CompactFlash™ is a trademark of SanDisk Corporation. ♦ Products and brand names are trademarks or registered trademarks of their respective companies. ♦ Images in viewfinders, on LCDs and monitors shown in this brochure are simulated.

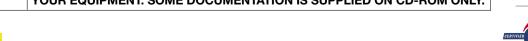
Specifications and equipment are subject to change without any notice or obligation on the part of the manufacturer. June 2006 © 2006 NIKON CORPORATION



TO ENSURE CORRECT USAGE, READ MANUALS CAREFULLY BEFORE USING YOUR EQUIPMENT. SOME DOCUMENTATION IS SUPPLIED ON CD-ROM ONLY.









NIKON CORPORATION

Fuji Bldg., 2-3, Marunouchi 3-chome, Chiyoda-ku, Tokyo 100-8331, Japan

http://nikonimaging.com/

